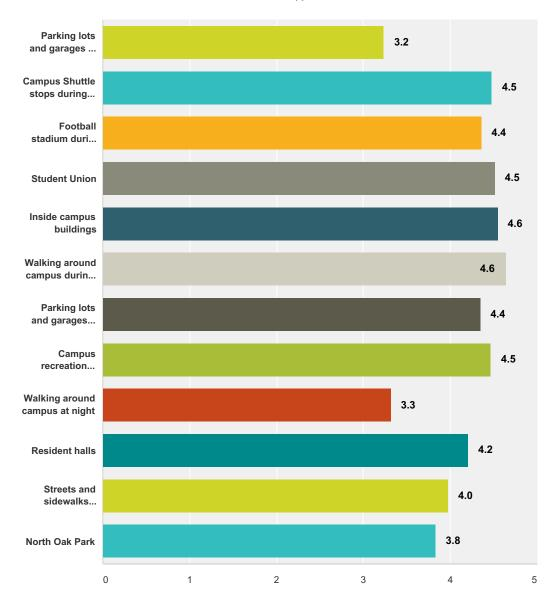
# Q5 On a scale from 1 (Not at All Safe) to 5 (Very Safe), how safe do you feel in the following campus locations?

Answered: 457 Skipped: 61



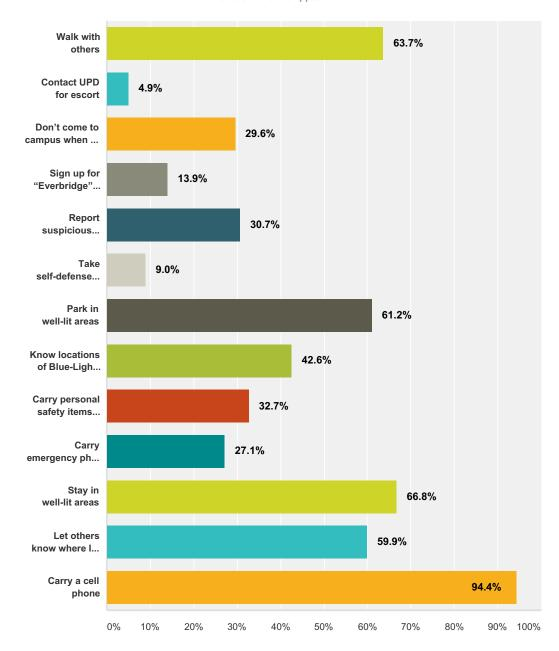
	1 - Not at All Safe	2	3	4	5 - Very Safe	N/A	Total	Weighted Average
Parking lots and garages at night	9.23%	16.04%	16.04%	18.68%	17.36%	22.64%		
	42	73	73	85	79	103	455	3.24
Campus Shuttle stops during the day	0.44%	0.88%	6.81%	14.51%	40.22%	37.14%		
	2	4	31	66	183	169	455	4.48
Football stadium during games	0.88%	1.10%	7.49%	16.74%	34.36%	39.43%		
	4	5	34	76	156	179	454	4.36
Student Union	0.22%	0.88%	8.33%	21.71%	55.92%	12.94%		
	1	4	38	99	255	59	456	4.52

## Current Student Survey 15-16

Inside campus buildings	0.66%	1.10%	6.61%	22.25%	61.01%	8.37%		
	3	5	30	101	277	38	454	4.9
Walking around campus during the day	0.22%	0.88%	5.73%	17.62%	65.64%	9.91%		
	1	4	26	80	298	45	454	4.
Parking lots and garages during the day	0.67%	2.44%	11.31%	21.95%	47.89%	15.74%		
	3	11	51	99	216	71	451	4
Campus recreation center (Pennington)	1.10%	1.10%	6.81%	15.16%	44.62%	31.21%		
	5	5	31	69	203	142	455	4
Walking around campus at night	8.39%	15.45%	17.00%	20.09%	18.76%	20.31%		
	38	70	77	91	85	92	453	3
Resident halls	1.32%	2.42%	7.71%	16.96%	28.63%	42.95%		
	6	11	35	77	130	195	454	4
Streets and sidewalks adjacent to campus	2.86%	7.05%	14.98%	25.55%	35.68%	13.88%		
	13	32	68	116	162	63	454	3
North Oak Park	3.55%	5.32%	13.53%	15.30%	24.39%	37.92%		
	16	24	61	69	110	171	451	3

# Q6 What actions do you take to increase your safety on campus? (Check all that apply)

Answered: 446 Skipped: 72



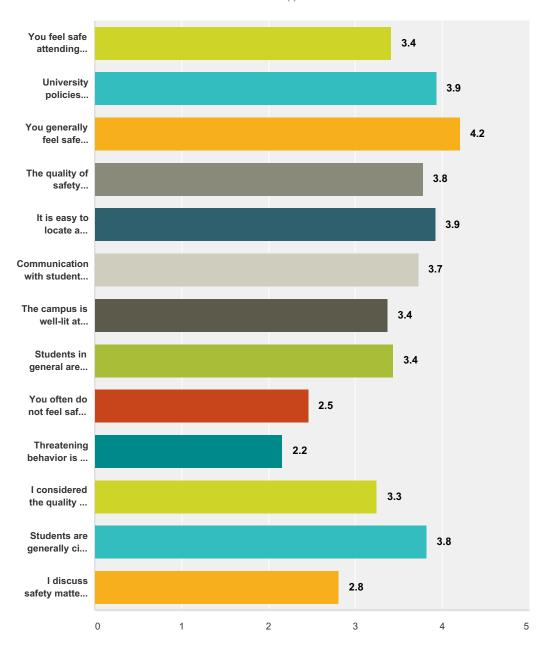
Answer Choices	Responses		
Walk with others	63.7%	284	
Contact UPD for escort	4.9%	22	
Don't come to campus when it is dark	29.6%	132	
Sign up for "Everbridge" emergency notification system	13.9%	62	
Report suspicious activity if witnessed	30.7%	137	

## Current Student Survey 15-16

Take self-defense classes	9.0%	40
Park in well-lit areas	61.2%	273
Know locations of Blue-Light emergency phones	42.6%	190
Carry personal safety items (whistle, personal alarm, pepper spray, etc.)	32.7%	146
Carry emergency phone numbers	27.1%	121
Stay in well-lit areas	66.8%	298
Let others know where I'll be	59.9%	267
Carry a cell phone	94.4%	421
al Respondents: 446		

### Q7 On a scale from 1 to 5, where 1 means Strongly Disagree and 5 means Strongly Agree, please indicate your level of agreement with each of the following statements.

Answered: 456 Skipped: 62



	1- Strongly Disagree	2	3	4	5 - Strongly Agree	Total	Weighted Average
You feel safe attending parties off-campus	<b>8.86%</b> 39	<b>11.36%</b> 50	<b>33.18%</b> 146	<b>22.95%</b> 101	<b>23.64%</b> 104	440	3.41
University policies support safety on campus	<b>2.68%</b> 12	<b>3.36%</b> 15	<b>24.83%</b> 111	<b>35.12%</b> 157	<b>34.00%</b> 152	447	3.94

## Current Student Survey 15-16

You generally feel safe on-campus	1.11%	2.22%	16.41%	34.81%	45.45%		
	5	10	74	157	205	451	4.21
The quality of safety resources on campus is good	2.03%	6.08%	31.76%	32.21%	27.93%		
	9	27	141	143	124	444	3.78
It is easy to locate a Blue-light emergency phone	2.01%	8.50%	22.15%	30.20%	37.14%		
	9	38	99	135	166	447	3.92
Communication with students about campus safety is generally	4.92%	6.49%	28.19%	31.54%	28.86%		
good	22	29	126	141	129	447	3.73
The campus is well-lit at night	4.28%	13.96%	38.96%	25.90%	16.89%		
-	19	62	173	115	75	444	3.37
Students in general are concerned about personal safety	6.74%	15.06%	29.21%	26.74%	22.25%		
	30	67	130	119	99	445	3.43
You often do not feel safe off-campus at night	30.20%	23.71%	25.50%	10.74%	9.84%		
	135	106	114	48	44	447	2.46
Threatening behavior is a problem on campus	37.53%	31.91%	15.96%	6.07%	8.54%		
	167	142	71	27	38	445	2.16
I considered the quality of safety of the SLU campus when	17.26%	13.00%	23.32%	20.18%	26.23%		
deciding to attend	77	58	104	90	117	446	3.25
Students are generally civil and polite rather than rude	2.46%	5.80%	26.12%	38.62%	27.01%		
	11	26	117	173	121	448	3.82
I discuss safety matters often with my friends	19.06%	23.99%	29.15%	12.56%	15.25%		
	85	107	130	56	68	446	2.81