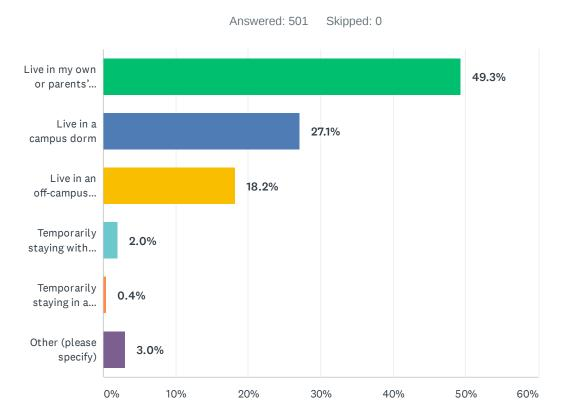
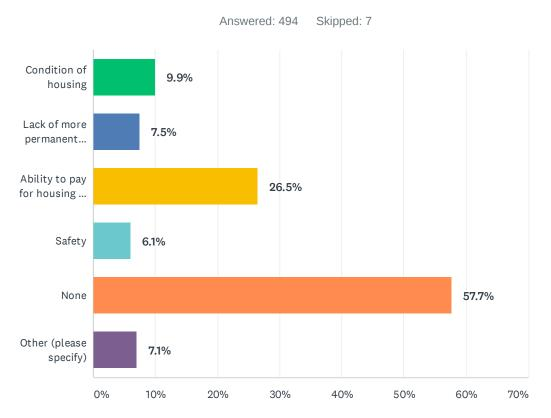
Q1 Which of the following best describes your current living situation?



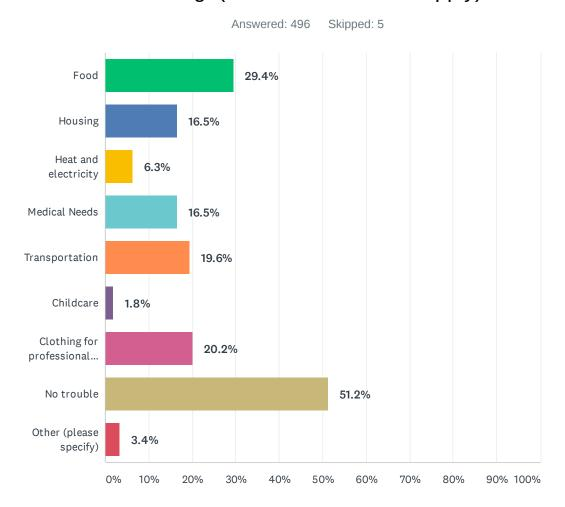
ANSWER CHOICES	RESPONSES	
Live in my own or parents' home (house, apartment, condo, trailer, etc.)	49.3%	247
Live in a campus dorm	27.1%	136
Live in an off-campus household with other people (roommates, friends)	18.2%	91
Temporarily staying with a relative or friend	2.0%	10
Temporarily staying in a shelter or homeless	0.4%	2
Other (please specify)	3.0%	15
TOTAL		501

Q2 Please indicate any concerns you have about your current living situation. (Please mark all that apply)



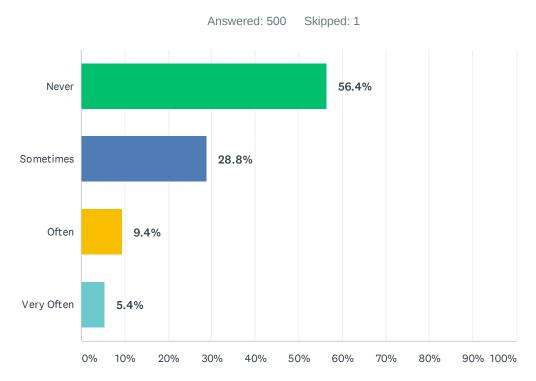
ANSWER CHOICES	RESPONSES	
Condition of housing	9.9%	49
Lack of more permanent housing	7.5%	37
Ability to pay for housing or utilities	26.5%	31
Safety	6.1%	30
None	57.7%	85
Other (please specify)	7.1%	35
Total Respondents: 494		

Q3 In the past three months, did you have trouble paying for any of the following. (Please mark all that apply)



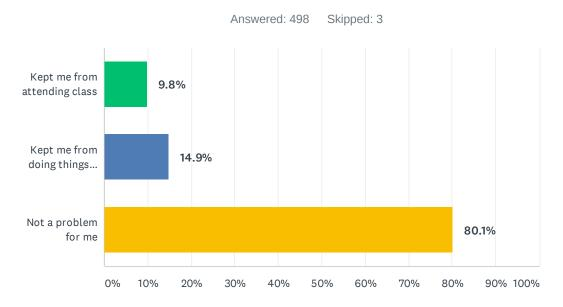
ANSWER CHOICES	RESPONSES	i
Food	29.4%	146
Housing	16.5%	82
Heat and electricity	6.3%	31
Medical Needs	16.5%	82
Transportation	19.6%	97
Childcare	1.8%	9
Clothing for professional opportunities (interviews, career fair, etc.)	20.2%	100
No trouble	51.2%	254
Other (please specify)	3.4%	17
Total Respondents: 496		

Q4 In the past three months, how often have you worried that your food would run out before you had money to buy more?



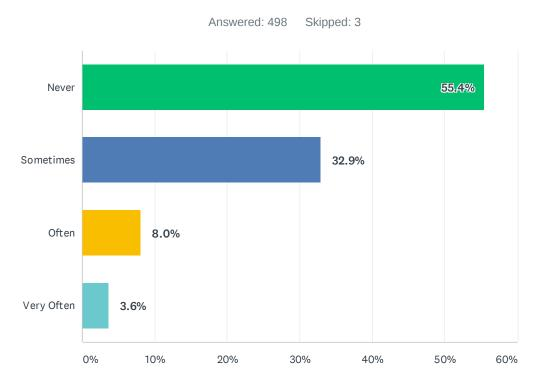
ANSWER CHOICES	RESPONSES	
Never	56.4%	282
Sometimes	28.8%	144
Often	9.4%	47
Very Often	5.4%	27
TOTAL		500

Q5 Has lack of transportation kept you from attending class or doing daily living tasks? (Please mark all that apply)



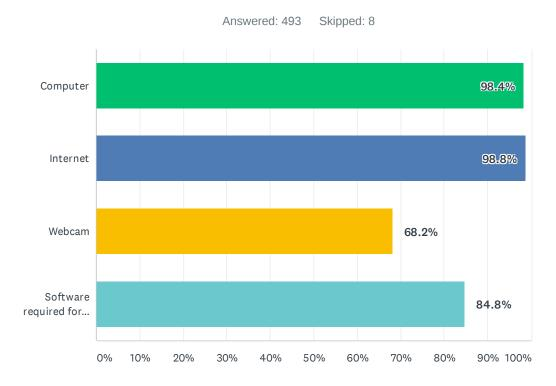
ANSWER CHOICES	RESPONSES	
Kept me from attending class	9.8%	49
Kept me from doing things needed for daily living (going to grocery store, visit to doctor)	14.9%	74
Not a problem for me	80.1%	399
Total Respondents: 498		

Q6 In the past three months, how often have family obligations kept you from attending class or studying?



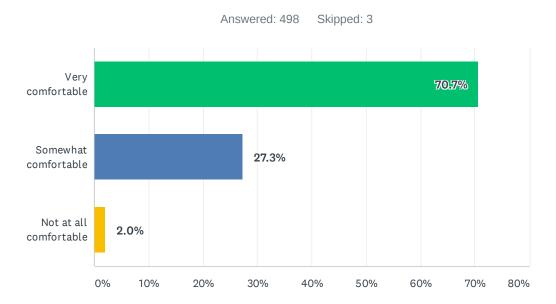
ANSWER CHOICES	RESPONSES	
Never	55.4%	276
Sometimes	32.9%	164
Often	8.0%	40
Very Often	3.6%	18
TOTAL		498

Q7 Do you have access to the following? (Mark all that apply)



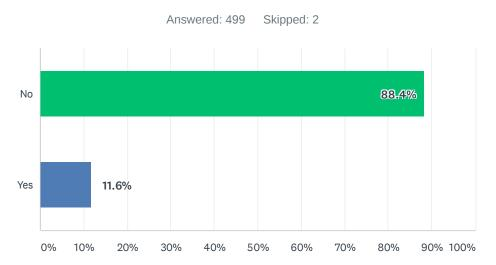
ANSWER CHOICES	RESPONSES	
Computer	98.4%	485
Internet	98.8%	487
Webcam	68.2%	336
Software required for classwork	84.8%	418
Total Respondents: 493		

Q8 How comfortable are you with using technology as it relates to your education here at Southeastern?



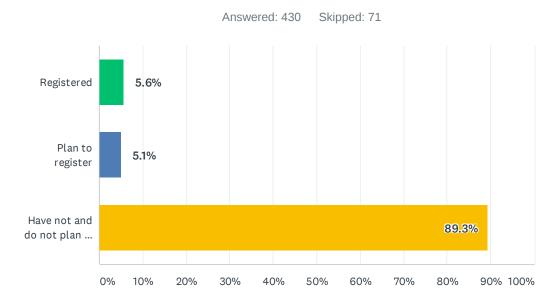
ANSWER CHOICES	RESPONSES
Very comfortable	70.7% 352
Somewhat comfortable	27.3% 136
Not at all comfortable	2.0% 10
TOTAL	498

Q9 Did you have an Individual Education Plan (IEP) in high school or other special learning accommodations such as extended time for test taking?



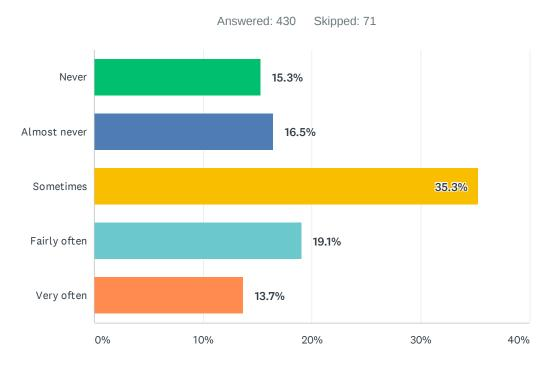
ANSWER CHOICES	RESPONSES
No	88.4% 441
Yes	11.6% 58
TOTAL	499

Q11 Have you registered with or do you plan to register with the Office of Disability Services?



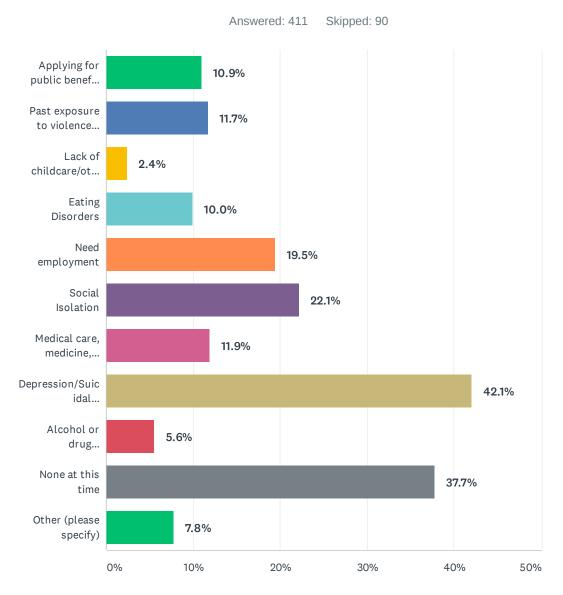
ANSWER CHOICES	RESPONSES	
Registered	5.6%	24
Plan to register	5.1%	22
Have not and do not plan to register	89.3%	384
TOTAL		430

Q12 In the last month, how often have you felt difficulties were piling up so high that you could not overcome them?



ANSWER CHOICES	RESPONSES
Never	15.3% 66
Almost never	16.5% 71
Sometimes	35.3% 152
Fairly often	19.1% 82
Very often	13.7% 59
TOTAL	430

Q13 Are you facing any of the following issues at this time? (Mark all that apply)



Southeastern Cares - Current Life Situations

ANSWER CHOICES	RESPONSES	
Applying for public benefits (SSI, Medicaid, SNAP)	10.9%	45
Past exposure to violence (physical, sexual)	11.7%	48
Lack of childcare/other child-related issues	2.4%	10
Eating Disorders	10.0%	41
Need employment	19.5%	80
Social Isolation	22.1%	91
Medical care, medicine, medical supplies	11.9%	49
Depression/Suicidal thoughts/anxiety	42.1%	173
Alcohol or drug dependence/abuse	5.6%	23
None at this time	37.7%	155
Other (please specify)	7.8%	32
Total Respondents: 411		

What would be helpful to you to remain here at Southeastern and obtain your degree?

212 responses to the open ended question. Below are some of the categories and then number of responses in that category.

- Tuition/Aid (20.8%, n=44) Lower tuition and/or more financial aid/scholarships to be available.
- Other Financial (6.6%, n=14) Financial issues not specifically about tuition, could be housing, child care, etc.
- Transportation (5.2%, n=11) Includes transportation to and from local amenities and commuting
- Counseling (4.7%, n=10) Either more counseling services or student needs to take advantage of what is available
- Classes (4.7%, n=10) Would like to see more on-line courses or more term courses
- Faculty/Staff (4.3%, n=9) More concern/understanding from faculty and or staff
- Graduating (4.3%, n=9) Students are graduating this semester or next, so do not need help
- None (16.5%, n=35) Respondents indicated that they do not need further help at this time.
- Other (33.0%, n=70) Includes all other comments that were made by one or two individuals.